# Signet 2839-1V(D) to 2842-1V(D) PVDF Conductivity Electrodes





The Signet 2839-1V(D) to 2842-1V(D) Conductivity/ Resistivity Electrodes are available in four cell constants from 0.01 to 10.0 cm<sup>-1</sup>, and are suitable for a wide variety of applications from high purity water quality monitoring to weak acids and bases. 316 SS electrode surface finishes are controlled in a precision bead blasting operation to ensure measurement accuracy and repeatability.

The PVDF insulator and process connections are injection over-molded to minimize variance between electrodes. Double threaded connections in either ¾ in. NPT or ISO 7/1-R 3/4 enable quick and easy installation in submersible or in-line configurations. Transmitter integral mounting kit and junction boxes are available as accessories.

A Certificate of Calibration is included with all 2839-1V(D) to 2842-1V(D) Conductivity/Resistivity Electrodes. The electrodes are calibrated to meet  $\pm$  2% accuracy. Electrodes can be shipped back to the GF Signet factory for recertification.

The certificate includes calculated cell constant and temperature offset which when entered into the "custom cell" menu of any Signet meter would provide a 2% accuracy of the sensors reading.

# **Features**

- ± 2% accuracy Custom calibration certificate provided
- Dual-threaded
- Compact electrode length for easy in-line installation in small pipe sizes
- Triple orifice flow-through design reduces clogging and bubble entrapment
- 316 SS electrodes with injection molded PVDF process connections and insulators
- Meets USP requirements



# **Applications**

- Water Treatment & Water Quality Monitoring
- Reverse Osmosis
- Deionization
- Cooling Tower and Boiler Protection
- Distillation
- Desalination
- Demineralizer
- Semiconductor
- Aquatic Animal Life Support Systems

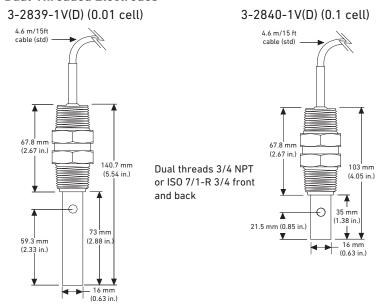
# **Specifications**

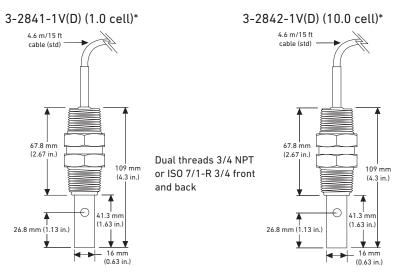
General						
Operating Ran	1					
	2839	0.055 to 100 μS	0.02 to 50 ppm	18.2 MΩ to 10 KΩ		
	2840	1 to 1,000 μS	0.5 to 500 ppm	1 MΩ to 1 KΩ		
	2841	10 to 10,000 μS	5 to 5,000 ppm			
	2842	100 to 200,000 μS	50 to 100,000 ppm			
Cell Constant Accuracy		±2% when the information provided on the certificate of calibration is entered into the transmitter/meter or when wet calibrated with a traceable standard.				
Dual-Threaded Process Connection		-1V versions: ¾ in. NPT				
		-1VD versions: ISO 7/1-R 3/4				
Cable Length (use for the 2839, 40,41 and 42)	standard	4.6 m (15 ft)				
	maximum	30 m (100 ft) all sensors when used with the 9900				
	0.01 cells	4.6 m (15 ft) used with 8850, 8860, and 2850*				
Temperature Element		PT1000				
Temp. Respon	se, t					
	0.01 cell	5 sec.				
	0.10 cell	10 sec.				
	1.0 cell	20 sec.				
	10.0 cell	30 sec.				
Temperature Accuracy		±0.5 °C	±0.9 °F			
Wetted Materi	als					
Internal O-ring	g (2841 and 2842)	FKM				
Insulator Material		PVDF				
Electrode Material		316 SS				
Threaded Process Connection		PVDF				
Max. Tempera	ture/Pressure Rati	ng				
		131 °C @ 2.76 bar	268 °F @ 40 psi			
Storage Temperature		-20 °C to 131 °C	-4 °F to 268 °F	-4 °F to 268 °F		
Shipping Weig	jht					
2839		0.34 kg	0.74 lb			
2840, 2841, 2842		0.30 kg	0.66 lb			
Standards and	d Approvals					
		RoHS compliant, China RoHS				
		Manufactured under ISO 9001 for Quality and ISO 14001 for Environmental Management and OHSAS 18001 for Occupational Health and Safety				

<sup>\*2850</sup> cable length 4.6 m (15 ft) maximum for all cells. See Temperature and Pressure graphs for more information.

# **Dimensions**

#### **Dual-Threaded Electrodes**

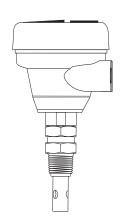




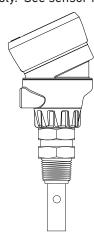
\* Although these electrodes look similar in design, there is an inherent difference. From the bottom view, the 2841 electrode features a simple plastic insert. However, the 2842 electrode features a complex plastic insert with four holes through which liquid flows.

# **Integral Mount Sensor**

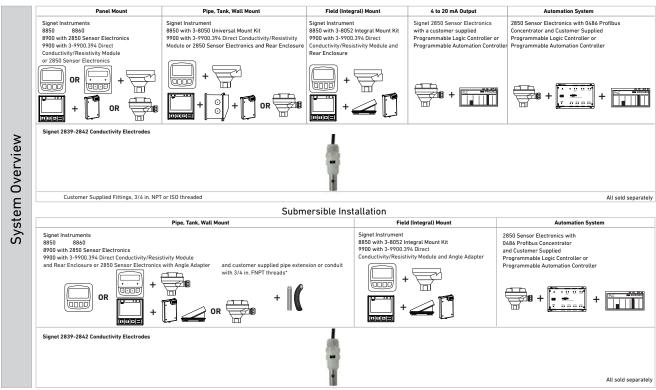
The 2839-2842 Dual Threaded Conductivity Electrodes can be directly mounted to a 3-8850-3 transmitter, using the 8052 Integral Mount Kit. Customer to modify the cable length of the standard cable assembly. See sensor manual for details.



The 2839-2842 Dual Threaded Conductivity Electrodes can be directly mounted to a 3-9900-1 transmitter, 3-9900.396 direct conductivity module, 3-9900.396 angle adjust adapter and the 8052 Integral Mount Kit. Customer to modify the cable length of the standard cable assembly. See sensor manual for details.

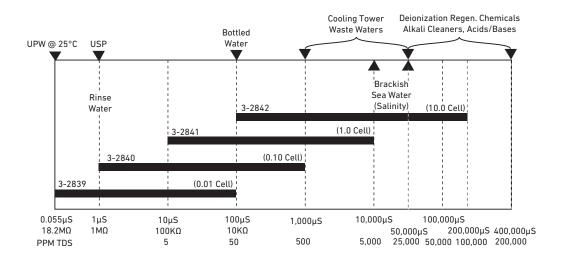


#### In-Line Installation



\*Refer to the Signet Submersion Kit brochure (3-0000-707) located on our website for installation suggestions and options.

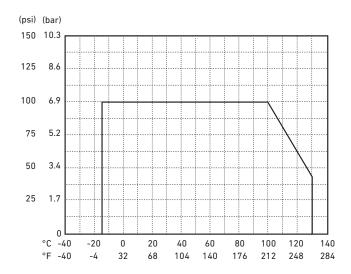
# **Operating Range Chart**



# **Temperature/Pressure Graphs**

#### Note:

The pressure/temperature graphs are specifically for the Signet sensor. During system design the specifications of all components must be considered. In the case of a metal piping system, the PVDF process connector provided with the sensor may reduce the overall system working pressure.




# **Application Tips**

- Use 2839 series electrodes with the 3-2850-63 electronics and 8900 for applications requiring multiple measuring points.
- Liquid levels must be high enough to cover vent hole on sensor body.
- Install sensors in an area that will remain free of air bubbles and sediment build-up.
- Conductivity measurements are affected if electrodes are coated by process substances.
- Use Model 2839 with the 2850/8900 for low conductivity applications requiring multiple measuring points.

### **Ordering Notes**

- 1) The Conductivity Certification tools are compatible with the following Signet Instruments: 8900, 9900.
- The sensor cable can be extended up to 30 m (100 ft).
  See restrictions under general specifications.



# **Ordering Information**

# Sensors for use with 9900, 2850, and 8860 Instruments

Mfr. Part No.	Code	Cell Constant	Connection	Thread Size(s)	Cable Length
3-2839-1V	159 001 810	0.01 cm-1	Dual threaded	¾ inch NPT	4.6 m (15 ft)
3-2839-1VD	159 001 811	0.01 cm-1	Dual threaded	ISO 7/1-R 3/4	4.6 m (15 ft)
3-2840-1V	159 001 812	0.1 cm-1	Dual threaded	¾ inch NPT	4.6 m (15 ft)
3-2840-1VD	159 001 813	0.1 cm-1	Dual threaded	ISO 7/1-R 3/4	4.6 m (15 ft)
3-2841-1V	159 001 814	1.0 cm-1	Dual threaded	¾ inch NPT	4.6 m (15 ft)
3-2841-1VD	159 001 815	1.0 cm-1	Dual threaded	ISO 7/1-R 3/4	4.6 m (15 ft)
3-2842-1V	159 001 816	10 cm-1	Dual threaded	¾ inch NPT	4.6 m (15 ft)
3-2842-1VD	159 001 817	10 cm-1	Dual threaded	ISO 7/1-R 3/4	4.6 m (15 ft)

# Special Order Options - Please consult the factory

Cable length extensions of up to 30 m (100 ft) are available.

For resistivity measurements above 10 M $\Omega$  when used with the 8850-3 or the 8860 cable lengths of the sensor should not exceed 4.6 m (15 ft).

# **Accessories and Replacement Parts**

Mfr. Part No.	Code	Description
3-2850.101-1	159 001 392	Plug-in NIST traceable recertification tool, 1.0 μS simulated,
		for use with 8900, 9900, 2850 and the 2850 4-20 mA output
3-2850.101-2	159 001 393	Plug-in NIST traceable recertification tool, 2.5 µS simulated,
		for use with 8900, 9900, 2850 and the 2850 4-20 mA output
3-2850.101-3	159 001 394	Plug-in NIST traceable recertification tool, 10.0 μS simulated,
		for use with 8900, 9900, 2850 and the 2850 4-20 mA output
3-2850.101-4	159 001 395	Plug-in NIST traceable recertification tool, 18.2 MΩ simulated,
		for use with 8900, 9900, 2850 and the 2850 4-20 mA output
3-2850.101-5	159 001 396	Plug-in NIST traceable recertification tool, 10.0 MΩ simulated,
		for use with 8900, 9900, 2850 and the 2850 4-20 mA output
3-2850-61	159 001 400	Universal junction box, conductivity electronics, digital (S³L) output
3-2850-62	159 001 401	Universal junction box, conductivity electronics, 4 to 20 output
3-8052	159 000 188	¾ in. integral mounting kit
5523-0322	159 000 761	Sensor cable (per ft), 3 cond. plus shield, 22 AWG,
		for cable extension through a junction box for the following sensors: 3-2840, 3-2841, 3-2842
3-8050-1	159 000 753	Universal mount junction box